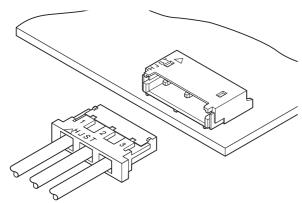


BH CONNECTOR



4.0/8.0/12.0mm pitch/Disconnectable Crimp style connectors



Low profile connectors with high withstanding voltage, designed for connecting liquid crystal display back light lamps to their starters.

- Low profile
- SMT configuration
- · Applicable to special wires
- Headers with locating bosses
- Housing lock also serves as polarizing device

Specifications —

• Current rating: 1.0A AC, DC (AWG #22)

Voltage rating: 600V AC, DC
Temperature range: -25°C to +85°C

(including temperature rise in applying

electrical current)

• Contact resistance: Initial value/10m Ω max.

After environmental testing/20m Ω max.

• Insulation resistance: 1,000M Ω min. • Withstanding voltage: 1,800V AC/minute

• Applicable wire: AWG #28 to #22

* Compliant with RoHS.

- * Refer to "General Instruction and Notice when using Terminals and Connectors" at the end of this catalog.
- * Contact JST for details.

Standards -

Recognized E60389

⊕ Certified LR20812

PC board layout (viewed from component side)

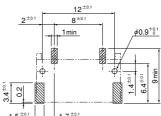
SMT type

(2 circuits 4mm pitch)

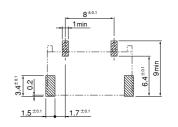
8 ±0.1 1 5 ±0.1 1 7 ±0.1

(2 circuits 8mm pitch)

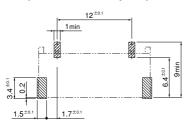
(2 circuits 8mm pitch with bosses)

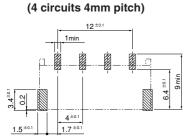


(2 circuits 8mm pitch plugged up)

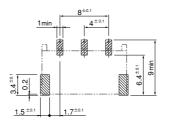


(2 circuits 12mm pitch)

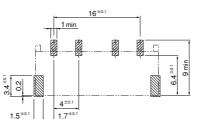




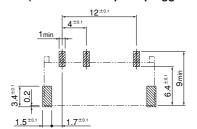
(3 circuits 4mm pitch)



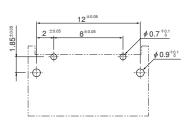
(4 circuits 4mm pitch with post removed)



(3 circuits 4mm pitch plugged up)



Through-hole type

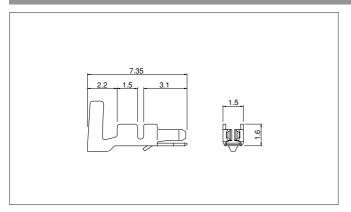


Note: 1. Tolerances are for pattern non-cumulative: ± 0.05 mm for all centers. Tolerance for hole size is ± 0.1 .

2. Hole dimensions differ according to the kind of PC board and piercing method. The dimensions above should serve as guideline. Contact JST for details.

BH CONNECTOR

Contact



Model No.	Applicable wire		Insulation O.D. (mm)	Q'ty /	
wodel No.	mm²	AWG #	insulation O.D. (IIIII)	reel	
SBH-001T-P0.5	0.08~0.33	28~22	1.6 ~2.4	4,000	

Material and Finish

Phosphor bronze, tin-plated (reflow treatment)

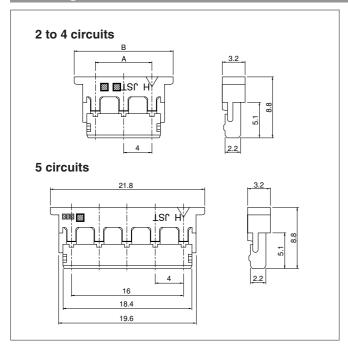
RoHS compliance

Note: Wire conductors should be tin-plated annealed copper strands.

Contact	Crimping	Applicator			
Contact	machine	Crimp applicator	Dies	Crimp applicator with dies	
SBH-001T-P0.5	AP-K2N	MKS-L	MK/SBH/M-001-05	APLMK SBH/M001-05	
		*MKS-SC1-1	SC/SBH/M-001-05	APLSC SBH/M001-05	

Note: *Strip-crimp applicator

Housing



Circuits	Pitch	Model No.	Dimensions (mm)		Q'ty /
Circuits	(mm)	Model No.	Α	В	bág
	4	BHR-02VS-1	4.0	9.8	1,000
2	8	BHR-03VS-1	8.0	13.8	1,000
2	Note1) 8	BHR-02(8.0)VS-1N	8.0	13.8	1,000
	12	BHR-04VS-1	12.0	17.8	1,000
3	4	BHR-03VS-1	8.0	13.8	1,000
	Note2) 4	BHR-03(4-3)VS-1N	12.0	17.8	1,000
4	4	BHR-04VS-1	12.0	17.8	1,000
5	4	BHR-05VS-1	16.0	21.8	1,000

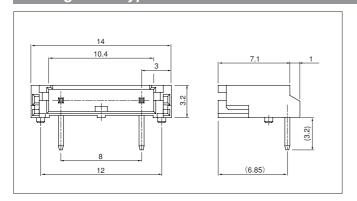
Material

PA 66, UL94V-0, natural (white)

RoHS compliance

- Note: 1. BHR-02(8.0)VS-1N: 2 circuits 8.0mm pitch plugged up. 2. BHR-03(4-3)VS-1N: 4 circuits 4.0mm pitch header with circuit No.3
 - 2. BHR-03(4-3)VS-1N: 4 circuits 4.0mm pitch header with circuit No.3 plugged up.

Through-hole type shrouded header



Circu	its Pitch (mm)	Model No.	Q'ty / tray
2	8	S02(8.0)B-BHS	1,000

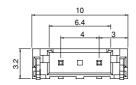
Material and Finish

Post: Copper alloy, copper-undercoated, tin-plated (reflow treatment) Wafer: PA, UL94V-0, natural (ivory)

RoHS compliance This product displays (LF)(SN) on a label. Note: The applicable housing is "BHR-02(8.0)VS-1N" only.

SMT type shrouded header

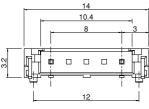
(2 circuits 4mm pitch)





(2 circuits 8mm pitch with bosses)

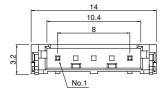
Note 1)





(2 circuits 8mm pitch with ribs against prying)

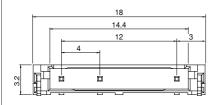
Note 4)





(3 circuits 4mm pitch plugged up)

Note 3)





Circuits	Pitch(mm)	Model No.	Q'ty / reel
	4	SM02(4.0)B-BHS-1-TB	1,000
	8	SM02(8.0)B-BHS-1-TB	1,000
2	Note1) 8	SM02(8.0)B-BHS-TB	1,000
_	Note2) 8	SM02(8.0)B-BHS-1N-TB	1,000
	Note4) 8	SM02(8.0)B-BHS-1R-TB	1,000
	12	SM02(12)B-BHS-1-TB	1,000
	4	SM03(4.0)B-BHS-1-TB	1,000
3	Note3) 4	SM03(7-D1)B-BHS-1N-TB	1,000
4	4	SM04(4.0)B-BHS-1-TB	1,000
5	Note5) 4	SM04(9-E2)B-BHS-1-TB	1,000

Material and Finish

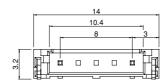
Post: Copper alloy, copper-undercoated, tin-plated (reflow treatment) Wafer: PA, UL94V-0, natural (ivory) Solder tab: Brass, copper-undercoated, tin-plated (reflow treatment)

RoHS compliance This product displays (LF)(SN) on a label.

Note: 1. Header with bosses. Contact JST for other circuits headers with bosses.

- 2. 2 circuits 8.0mm pitch plugged up.
- 4 circuits 4.0mm pitch header with circuit No.3 plugged up.
 Header with ribs against prying. Contact JST for other circuits headers with ribs against prying.
- 5. 5 circuits 4.0mm pitch header with circuit No.3 post removed.
- 6. The products listed above are supplied on embossed tape.
- 7. Products with bosses supplied in loose piece are also available. Contact JST for details.

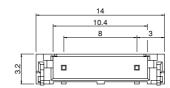
(2 circuits 8mm pitch)

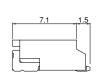




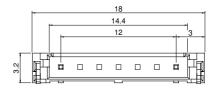
(2 circuits 8mm pitch plugged up)

Note 2)

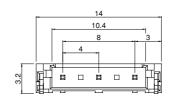




(2 circuits 12mm pitch)

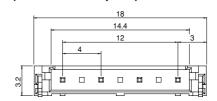


(3 circuits 4mm pitch)





(4 circuits 4mm pitch)





(4 circuits 4mm pitch with post removed)

Note 5)

